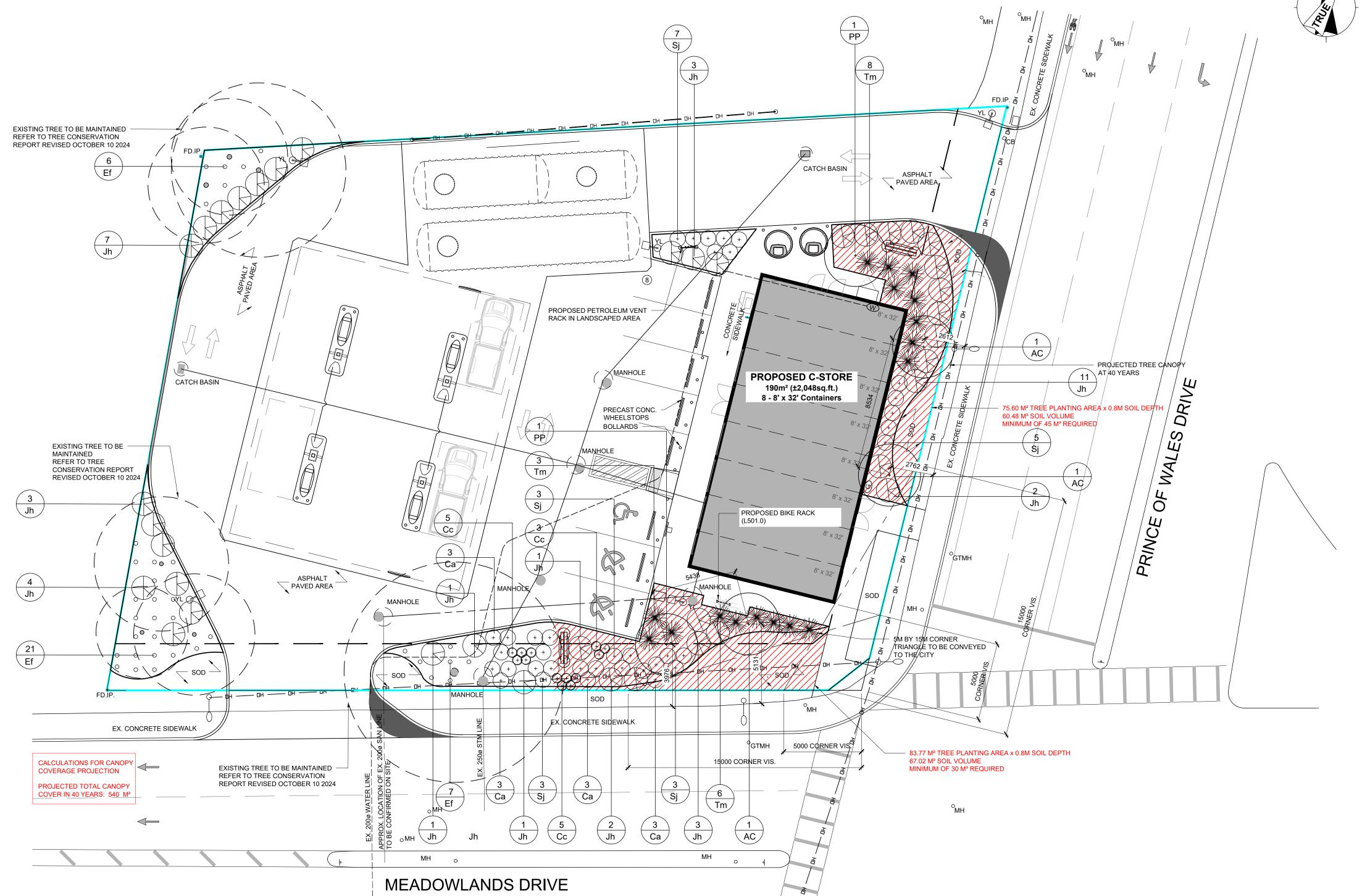
LANDSCAPE PLAN



LANDSCAPE ON MUNICIPAL BOULEVARDS NOTES:

- 1. The applicant will be responsible to acquire the necessary utility stake outs and approvals from the Public Utilities Coordinating Committee (P.U.C.C.) and/or Transportation and Public Works Department prior to the installation of the landscape works on the MUNICIPAL boulevard."
- "The owner is responsible to give the Transportation and Public Works Department a minimum of five (5) days notice prior to the relocation or removal of the street tree(s)."

GENERAL NOTES

REGULATIONS CODES AND ACTS.

3. DO NOT SCALE DRAWINGS

LEGEND

EX. OVERHEAD LINE ·

WATER METER

MANHOLE

CATCH BASIN

(REPRESENTATIVE, NOT

DIRECTIONAL TRAFFIC ARROW

INDICATIVE OF CONSTRUCTION)

OR SHRUB (SEE PLANT SCHEDULE)

INTERSTITIAL MONITOR · · · ·

ABBREVIATIONS

PROPERTY LINE /

YARD LIGHT ·

ALL WORK CARRIED OUT ON SITE SHALL BE COMPLETED IN

WHERE MUNICIPAL STANDARDS ARE USED THE CONTRACTOR

4. ALL DIMENSIONS ARE IN MILLIMETERS, UNLESS NOTED OTHERWISE.

THIS SITE PLAN WAS CREATED FROM TOPOGRAPHICAL PLAN

DRAWING AND DATA PREPARED BY GEOVERRA, DATED JULY 7TH,

G.C. TO PROTECT ALL EXISTING UTILITIES DURING CONSTRUCTION,

UNLESS PLANS CALL FOR THEIR REMOVAL / MODIFICATION. GAS, HYDRO, TELEPHONE, OR ANY OTHER UTILITY THAT MAY EXIST ON THE SITE OR WITHIN THE STREET LINES MUST BE LOCATED BY THE RESPECTIVE UTILITY AND VERIFIED PRIOR TO CONSTRUCTION. THE

. RVR

SUBMERSIBLE TURBINE PUMP · · · · · · · · · · · · · · · · · · STP

. EX

SHALL VERIFY THAT THE CURRENT STANDARDS ARE USED.

ACCORDANCE WITH ALL LOCAL BYLAWS, STANDARDS,

. ALL DIMENSIONS ARE SUBJECT TO VERIFICATION.

2022 AND PROVIDED TO CTM DESIGN SERVICES LTD..

CONTRACTOR SHALL CONTACT THE ENGINEER SHOULD

SUBSTANTIAL DISCREPANCIES BECOME APPARENT

AECOM

Shell Canada Products Prince of Wales and Meadowlands (KDR)

1440 Prince of Wales Dr Ottawa, ON K2C 1N6

CLIENT

Shell Canada

400-4th Avenue SW Calgary, AB T2P 0J4 403.252.4554 tel

www.shell.ca

CONSULTANT

AECOM Canada Ltd 4th Floor, 3292 Production Way Burnaby, BC V5A 4R4 604.444.6400 tel 604.294.8597 fax www.aecom.com

CTM Design Services Ltd. 225, 340 Midpark Way SE Calgary, AB T2X 1P1 403.640.0990 tel www.ctmdesign.ca

REGISTRATION

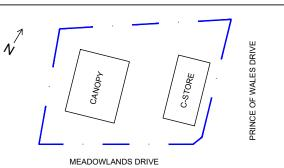


ISSUE/REVISION

02	2024/11/25	ISSUED FOR SPA PHASE 3 REVIEW
01	2024/08/01	ISSUED FOR SPA PHASE 3 REVIEW
I/R	DATE	DESCRIPTION
DR	AWN BY	SCALE

DRAWN BY

KEY PLAN



GLOBAL PROJECT ID NUMBER

CAN00650

SHEET TITLE

SITE

LANDSCAPE PLAN

CTM DESIGN FILE NAME

2024072_L101.0_2024.11.26 SHEET NUMBER

L101.0



- 1. ALL WORK TO BE CARRIED OUT ACCORDING TO THE ONTARIO OCCUPATIONAL HEALTH AND SAFETY ACT REGULATIONS FOR CONSTRUCTION AND INDUSTRIAL PROJECTS AND ALL OTHER APPLICABLE LAWS, RULES AND REGULATIONS.
- 2. COMPLETE ALL WORK TO THE SATISFACTION OF THE LANDSCAPE ARCHITECT.
- REPORT ANY CHANGES, DISCREPANCIES OR SUBSTITUTIONS TO THE LANDSCAPE ARCHITECT FOR REVIEW. OBTAIN APPROVAL FROM THE LANDSCAPE ARCHITECT BEFORE PROCEEDING.
- 4. IT IS THE CONTRACTOR'S RESPONSIBILITY TO DETERMINE EXISTING SERVICE LOCATIONS.
- 5. EXACT LOCATIONS OF PLANT MATERIAL WILL BE DETERMINED BY LOCATION/PLACEMENT OF SITE SERVICES SUCH AS HYDRO VAULTS, DRIVEWAYS, LIGHT STANDARDS. ETC.
- 6. SUPPLY ALL PLANT MATERIAL IN ACCORDANCE WITH INDUSTRY STANDARDS FOR NURSERY STOCK.
- 7. INSTALL PLANT MATERIAL ACCORDING TO DETAILS SHOWN.
- 8. ALL PLANTING BEDS AROUND TREES AND SHRUBS ARE TO BE COVERED WITH SHREDDED BARK MULCH (2" 3" INCH DEPTH, MAX.)
- 9. PROVIDE PLANTING BED AREA AS NOTED ON THE DRAWING OR TO ACCOMMODATE MATURE SIZE OF PLANT MATERIAL 10. REMOVE POTS FROM ALL POTTED PLANT MATERIAL DURING PLANTING.
- 11. ALL SUPPORT SYSTEMS MUST BE REMOVED TO THE SATISFACTION OF THE DESIGNER LANDSCAPE ONCE THE TREE IS ESTABLISHED. 12. ALL DIMENSIONS IN METERS UNLESS OTHERWISE NOTED.
- 13. DRAWINGS ARE NOT TO BE SCALED.
- 14. IF DISCREPANCIES ARISE BETWEEN PLANT MATERIAL COUNT SHOWN ON DRAWING AND PLANT LIST, THE DRAWING SHALL BE CONSIDERED CORRECT.
- 15. CONTRACTOR TO PROVIDE MINIMUM 1 YEAR WARRANTY FROM DATE ACCEPTED ON ALL WORK UNLESS OTHERWISE SPECIFIED.
- 16. DRAWINGS NOT TO BE REPRODUCED WITHOUT WRITTEN CONSENT FROM LANDSCAPE ARCHITECT.

PLANT LIST												
SYMBOL	BOTANICAL NAME	COMMON NAME	SIZE	CONDITION	QUANTITY	HARDINESS ZONE	TOLERANT TO DROUGHT	NATIVE	OWNERSHIP			
TREES												
AC	AMELANCHIER CANADENSIS	SERVICEBERRY TREE FORM	200 CM	10GAL	3	Z4	✓	√	PRIVATE			
PP	PRUNUS PENSYLVANICA	PIN CHERRY	125 CM	10GAL	2	Z4		√	PRIVATE			
SHRUBS &	GROUNDCOVER											
Ca	CORNUS ALBA 'ELEGANTISSIMA'	SILVER EDGE DOGWOOD	60 CM	1G	12	Z2			PRIVATE			
Tm	TAXUS X MEDIA 'WARDII'	WARD'S YEW	40 CM	3G	17	Z5	✓		PRIVATE			
Jh	JUNIPERUS HORIZONTALIS	ANDORRA JUNIPER	30 CM	3G	39	Z3	✓	\checkmark	PRIVATE			
Сс	CALAMAGROSTIS ACUTIFLORA	FEATHER REED GRASS	45 CM	2G	13	Z3	✓		PRIVATE			
Sj	SPIRAEA JAPONICA	GOLDFLAME SPIREA	60 CM	3G	21	Z2	√		PRIVATE			
Ef	EUONYMUS FORTUNEI 'SUMMER RUNNER'	SUMMER RUNNER EUONYMUS	_	2G	34	Z4			PRIVATE			

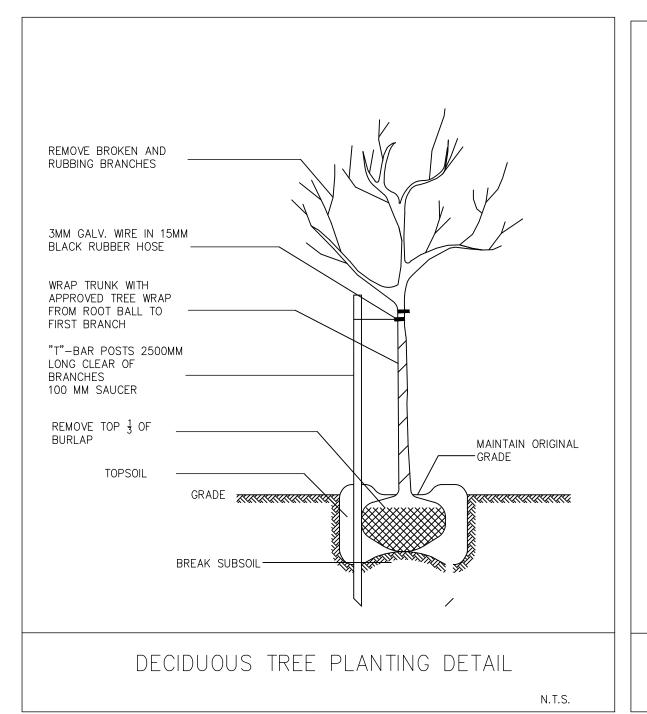
PLANTING BED MIX: ALL SHRUBS AND TREE BACKFILLS SHALL USE GOOD HEALTHY QUALITY PLANTING BED MIX HAVING 5 PARTS TOPSOIL, 1 PART PEAT AND 0.75kg SUPERPHOSPHATE PER METER CUBED

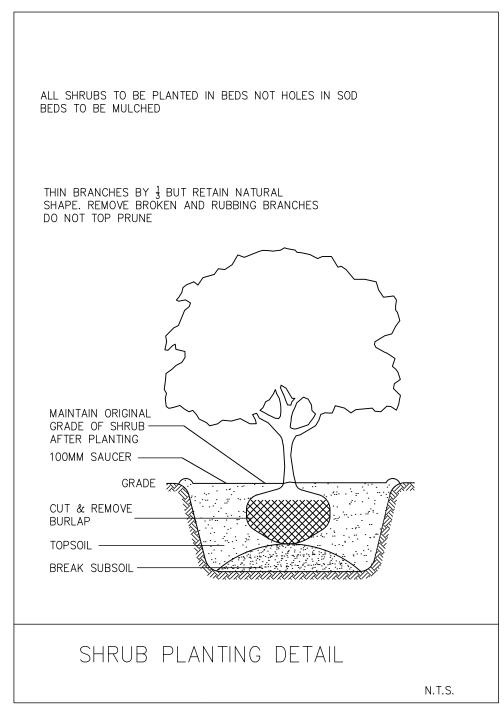
- ALL PLANTING BEDS/AREAS TO BE FREE OF DEBRIS. EXCAVATED TO A DEPTH OF 80 CM
- ALL PLANTING BEDS/AREAS TO BE FILL WITH GOOD QUALITY TOPSOIL-60 CM MIN. DEPTH TRIPLE MIX PLANTING SOIL TO BE ADDED 20 CM MIN. DEPTH.
- ALL SODDED AREA TO BE RE-INSTATED WITH 30 CM DEPTH OF UNCOMPACTED SCREENED TOPSOIL.


PLANT SCHEDULE & DETAILS SCALE: N.T.S

GENERAL NOTE:

ALL FIXTURES TO BE INSTALLED AS PER MANUFACTURER SPECIFICATIONS













AECOM

PROJECT

Shell Canada Products Prince of Wales and Meadowlands (KDR)

1440 Prince of Wales Dr Ottawa, ON K2C 1N6

CLIENT

Shell Canada

400-4th Avenue SW Calgary, AB T2P 0J4 403.252.4554 tel www.shell.ca CONSULTANT

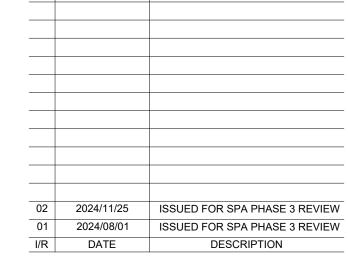
AECOM Canada Ltd
4th Floor, 3292 Production Way
Burnaby, BC V5A 4R4
604.444.6400 tel 604.294.8597 fax
www.aecom.com

CTM Design Services Ltd. 225, 340 Midpark Way SE Calgary, AB T2X 1P1 403.640.0990 tel www.ctmdesign.ca

REGISTRATION



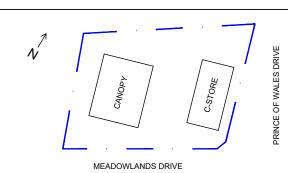
ISSUE/REVISION



DRAWN BY SCALE

SR 1:150

KEY PLAN



GLOBAL PROJECT ID NUMBER

CAN00650

SHEET TITLE

SITE

PLANT SCHEDULE & DETAILS

CTM DESIGN FILE NAME

2024072_L101.0_2024.11.26 SHEET NUMBER