

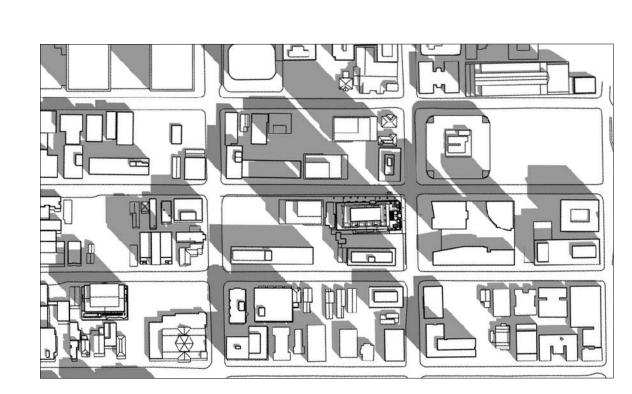
8:00 am



HIR



8:00 am









S \square \mathbf{N} Т \mathbf{O} Ľ MA

S

 $\overline{}$ \sim

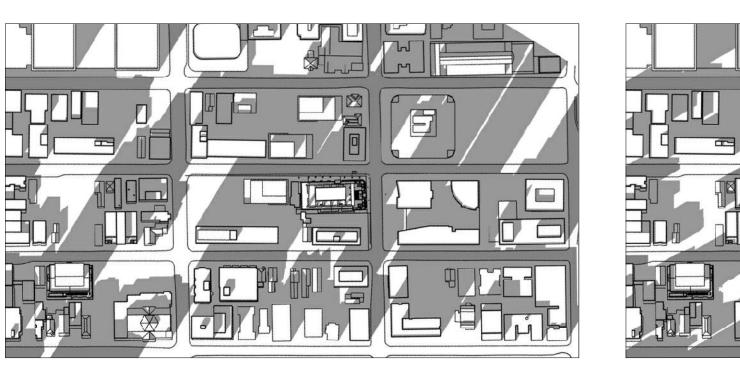
Л П П

DST

 $\overline{}$ \sim

SEPTEMBER

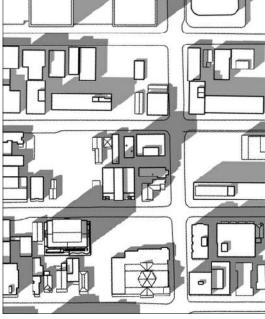




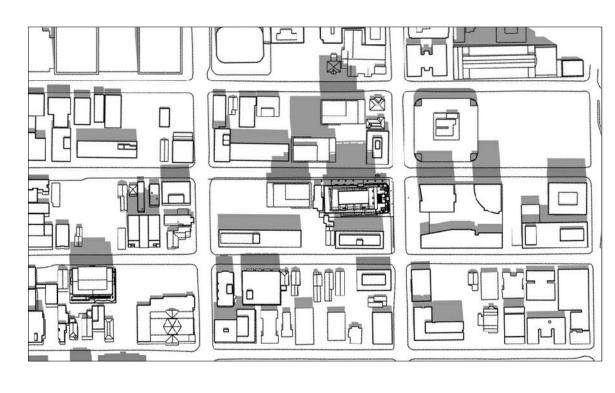
10:00 am



12:00 pm



10:00 am

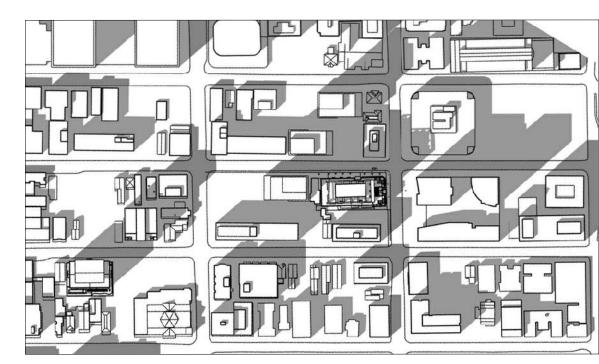


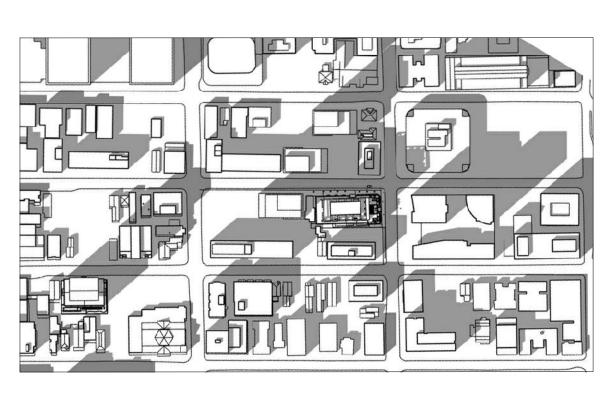
12:00 pm



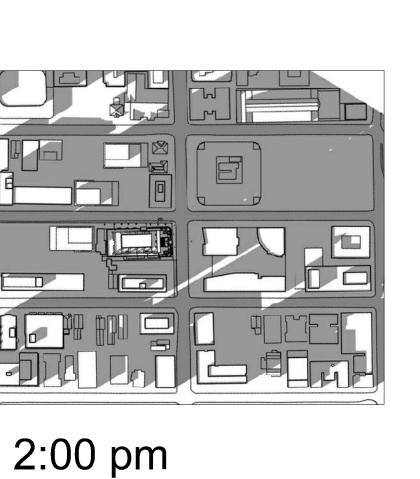
10:00 am

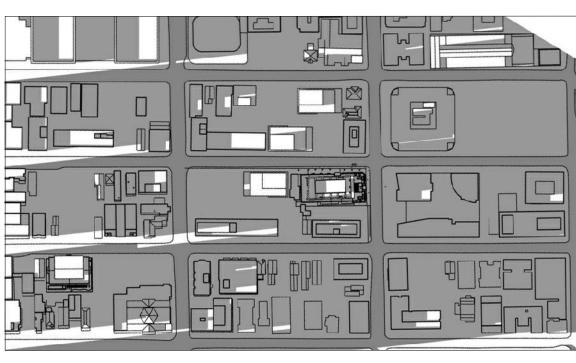
12:00 pm



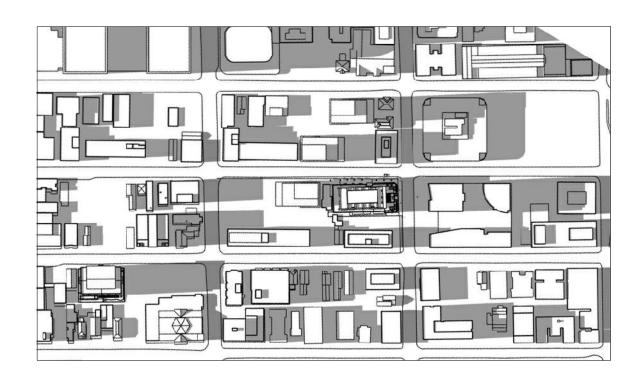


F:\2018\1808 - 180 Metcalfe - Jadco\01_Design Development\1808 Sun Shade Study 2018 07 18.dwg









4:00 pm

2:00 pm

4:00 pm

2:00 pm

4:00 pm


ON SIT	RACTOR TO CHECK AND VERIFY ALL DIMENS TE AND TO REPORT ALL ERRORS AND/OR HONS TO THE ARCHITECT.
	ONTRACTORS MUST COMPLY WITH ALL NENT CODES AND BY-LAWS.
-	PRAWING MAY NOT BE USED FOR CONSTRUC SIGNED BY THE ARCHITECT.
DO NC	T SCALE DRAWINGS.
COPY	RIGHT RESERVED.
٩	NOTATION SYMBOLS
00	INDICATES DRAWING NOTES, LISTED ON EA SHEET.
	INDICATES ASSEMBLIE TYPE; REFER TO TY ASSEMBLIES SCHEDUAL.
$\langle 00 \rangle$	INDICATES WINDOW TYPE; REFER TO WIND ELEVATIONS AND DETAILS ON A900 SERIES
000	INDICATES DOOR TYPE; REFER TO DOOR SCHEDULE AND DETAILS ON A900 SERIES.
	—DETAIL NUMBER
00	TITLE SCALE
\mathbb{H}	
	DETAIL CROSS REFERENCE PAGE

GENERAL NOTES:

	OENER (ENO
	REFER TO TYPICAL ASSEMBLIES SI PARTITION, ROOF CEILING & FLOOI
3	FOR DOOR TYPES AND HARDWARE REFER TO DOOR SCHEDULE ON A9
2	ALL INTERIOR DIMENSIONS ARE TA

- C FACE OF DRYWALL.
- ALL EXTERIOR DIMENSIONS ARE TAKEN FROM THE
- FACE OF CLADDING. ALL EXTERIOR WALLS ARE TO BE TYPE 'W1' UNLESS
- NOTED OTHER WISE. ALL INTERIOR PARTITIONS ARE TO BE TYPE 'P1' UNLESS NOTED OTHER WISE.

ISSUED FOR SITE PLAN CONTROL DESCRIPTION REVISIONS:





4:00 pm

IT IS THE RESPONSIBILITY OF THE APPROPRIATE CONTRACTOR TO CHECK AND VERIFY ALL DIMENSIONS

OR CONSTRUCTION

MBOLS: , LISTED ON EACH ; REFER TO TYPICAL EFER TO WINDOW A900 SERIES. ER TO DOOR

SHEET FOR WALL, OR TYPES. RE REQUIREMENTS 900 SERIES. AKEN FROM THE

_____ Aug 17, 18 DATE NORTH ARROW: